Morrow County

2025 | Ohio State of the Girl Fact Sheet



DEMOGRAPHICS

3,751 girls are under 18 years old in Morrow County

Percent of girls under 18, by age group

Under 5 years	25.9%			
5 to 9 years	24.3%	24.3%		
10 to 14 years	30	0.2%		
15 to 17 years	19.7%			

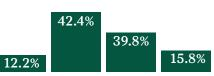
88.6% of girls under 18 have health insurance in Morrow County

Race & ethnicity of girls	Morrow County	
	Number	Percent
American Indian	<10	<1%
Asian	<10	<1%
Black	12	<1%
Hispanic	48	1.3%
Native Hawaiian	<10	<1%
White	3,545	94.5%
Two or more races	192	5.1%
Some other race	<10	<1%

 $8 \ \ \, ^{6}\%$ of girls under 18 live below the federal poverty level in Morrow County

PHYSICAL WELLNESS

Number of days spent exercisingGirls 6 to 17 years old in Ohio

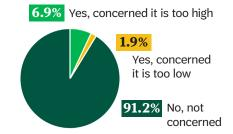


0 days 1-3 days 4-6 days Every day

34.9%

of girls 6 to 17 years old are considered overweight or obese in Ohio based on their Body Mass Index.

Parent reported concern for their female child's weight



ACADEMIC WELLNESS

In 2023, in Morrow County...

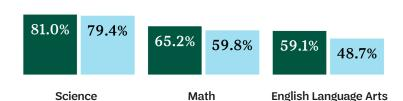
94.1% of girls graduated high school

18.9% of girls were chronically absent from school

14.9%

of women ages 29-35 with a Bachelor's degree in Morrow County **declared a science or engineering degree** 8th grade proficiency levels in Morrow County, 2023-24 school year

Girls Boys



EMOTIONAL WELLNESS

1 in 2

Ohio high school girls felt sad or hopeless, in 2021

1 in 3

Ohio girls had difficulty in obtaining mental health treatment or counseling, in 2022

54%

of Ohio children reported having a caring adult who they can talk to about their feelings all or most of the time, in 2022



DEEPER DIVE

When considering the intersection of girls' social, emotional, and physical health as well as academic success, three areas were identified where Ohio girls especially may need more support:

STEM interest bullying body image

S.T.E.M. INTEREST

Science, Technology, Engineering, and Mathematics

STEM and STEM-related careers among 25- to 39-year-old women

	2015		2022	
	Female	Male	Female	Male
National Average	38.7%	49.3%	41.1%	50.1%
Ohio Average	36.4%	46.5%	39.2%	47.0%

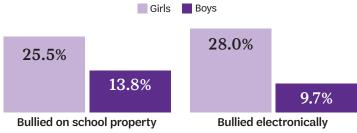
- The number of women in STEM careers has increased in recent years, although women continue to be underrepresented nationally and in Ohio.
- The key to increasing girls' interest in STEM careers is to provide early and consistent encouragement and education that counteracts negative stereotypes.

63%

of Girl Scouts in middle and high school, who did multiple STEM activities aspire to a career in STEM, compared to 43% among those who did not do STEM activities.

BULLYING

Ohio high school youth who experienced bullying, 2021



- Girls in Ohio consistently report higher rates of bullying and cyberbullying than boys.
- Bullying has significant effects on physical health such as reduced sleep, increased stress hormones, and impaired brain functioning.
- Nationally, females were more likely than males to perceive that the bullying was related to their gender, sexual orientation, and appearance.

BODY IMAGE

- Nationally, many girls start to worry about their weight from the ages of 6 to 10, and by age 14, 60-70% of girls start to try to lose weight.
- Negative body image may be influenced by pressure from relatives and peers, exposure to unrealistic body expectations from traditional and social media, and engagement in social appearance comparisons.
- A national survey found that 57% of girls said that social media makes them want to change how they look.

A national survey found that...

66%

of girls said that how they feel about their body makes them feel less confident.

88%

of girls said that they are under pressure to be pretty.

Strategies to support a healthy body image in girls include:







Find the full Ohio State of the Girl Report and more information about this project at OhioGirlReport.org or scan the OR code

