# Williams County

2025 | Ohio State of the Girl Fact Sheet



### **DEMOGRAPHICS**

**4,134** girls are under 18 years old in Williams County

Percent of girls under 18, by age group

Under 5 years	25.6%	
5 to 9 years	26.0%	
10 to 14 years	29.4	<b>!</b> %
15 to 17 years	19.0%	

94.3% of girls under 18 have health insurance in Williams County

Race & ethnicity of girls	Williams County		
	Number	Percent	
American Indian	<10	<1%	
Asian	41	<1%	
Black	31	<1%	
Hispanic	366	8.9%	
Native Hawaiian	<10	<1%	
White	3,629	87.8%	
Two or more races	318	7.7%	
Some other race	115	2.8%	

16.6% of girls under 18 live below the federal poverty level in Williams County

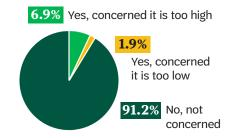
### PHYSICAL WELLNESS

Number of days spent exercising Girls 6 to 17 years old in Ohio



of girls 6 to 17 years old are considered overweight or obese in Ohio based on their Body Mass Index.

#### Parent reported concern for their female child's weight



### ACADEMIC WELLNESS

In 2023, in Williams County...

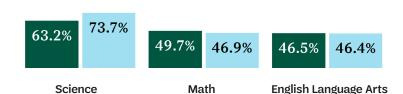
**95.4% of girls** graduated high school

**14.3% of girls** were chronically absent

from school

of women ages 29-35 with a Bachelor's degree in Williams County declared a science or engineering degree

8th grade proficiency levels in Williams County, 2023-24 school year Girls Boys



### **EMOTIONAL WELLNESS**

Ohio high school girls felt sad or hopeless, in 2021

Ohio girls had difficulty in obtaining mental health treatment or counseling, in 2022

of Ohio children reported having a caring adult who they can talk to about their feelings all or most of the time, in 2022



### DEEPER DIVE

When considering the intersection of girls' social, emotional, and physical health as well as academic success, three areas were identified where Ohio girls especially may need more support:

## STEM interest bullying body image

### S.T.E.M. INTEREST

Science, Technology, Engineering, and Mathematics

STEM and STEM-related careers among 25- to 39-year-old women

	2015		2022	
	Female	Male	Female	Male
National Average	38.7%	49.3%	41.1%	50.1%
Ohio Average	36.4%	46.5%	39.2%	47.0%

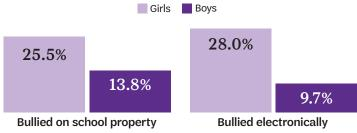
- The number of women in STEM careers has increased in recent years, although women continue to be underrepresented nationally and in Ohio.
- The key to increasing girls' interest in STEM careers is to provide early and consistent encouragement and education that counteracts negative stereotypes.

**63**%

of Girl Scouts in middle and high school, who did multiple STEM activities aspire to a career in STEM, compared to 43% among those who did not do STEM activities.

### **BULLYING**

Ohio high school youth who experienced bullying, 2021



- Girls in Ohio consistently report higher rates of bullying and cyberbullying than boys.
- Bullying has significant effects on physical health such as reduced sleep, increased stress hormones, and impaired brain functioning.
- Nationally, females were more likely than males to perceive that the bullying was related to their gender, sexual orientation, and appearance.

### **BODY IMAGE**

- Nationally, many girls start to worry about their weight from the ages of 6 to 10, and by age 14, 60-70% of girls start to try to lose weight.
- Negative body image may be influenced by pressure from relatives and peers, exposure to unrealistic body expectations from traditional and social media, and engagement in social appearance comparisons.
- A national survey found that 57% of girls said that social media makes them want to change how they look.

A national survey found that...

66%

of girls said that how they feel about their body makes them feel less confident.

88%

of girls said that they are under pressure to be pretty.

Strategies to support a healthy body image in girls include:







Find the full Ohio State of the Girl Report and more information about this project at OhioGirlReport.org or scan the OR code



